# GREAT ENSEMBLE RECORDINGS START TO FINISH

Michael Fein michael@feinmusic.com www.feinmusic.com Haverford High School

Havertown, PA

STAND-ALONE DIGITAL RECORDERS

Hand-held recorder

- -MicroTrack (\$199)
- CD and Hard Disk recording
  - -Superscope CD recorder (\$999)
  - -Korg MR-1000 (\$1199)

## COMPUTER RECORDING INTERFACE

- Allows you to connect high-quality microphones directly to your computer.
- M-Audio Mobile Pre (\$149)



- M-Audio Project Mix (\$1249)







## **MICROPHONE TERMS**

### Pick-up Patterns:

- <u>Cardioid</u>

   Responds to sound mostly from the front
- Bi / Figure 8
  - Responds to sound from the front and back but not the sides
- <u>Omni</u>
  - Responds to sound all around

#### Mic Types:

- <u>Dynamic</u>
  - Rugged
  - Good for close-miking
- <u>Condenser</u>
  - Requires a battery or Phantom Power
  - Good for miking an ensemble and close-miking
  - Crisp, clear, detailed sound
- <u>Ribbon</u>
  - Fragile
  - Expensive
  - Warm, mellow tone



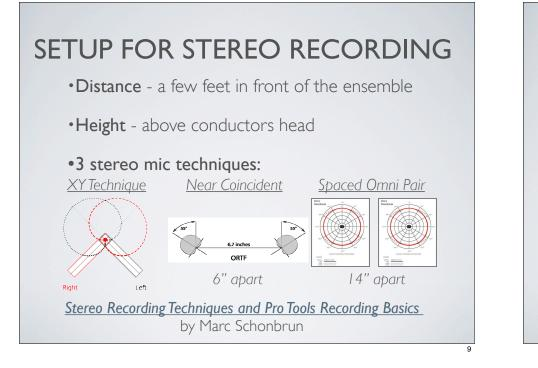
# **MICROPHONE OPTIONS**

- Shure KSM27 (\$200)
  - Condenser, Cardioid
  - Single Instrument or Ensemble (pair) -Excellent for strings/choir
- Audio Technica AT825 (\$375)
  - Condenser, Cardioid x 2
  - Ensemble Excellent for band
- Earthworks TC30 (\$1700 pair)
  - Condenser, Omni
  - Ensemble



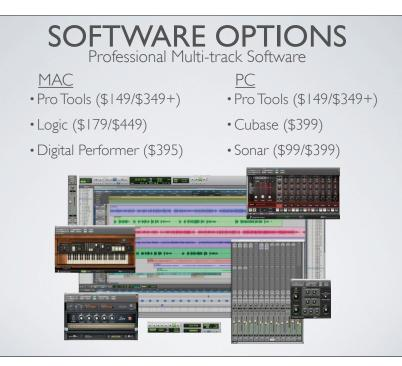


ACCESSORIES Monitor Speakers Headphones • M-Audio BX5 (\$299/pair) • AKG K240 (\$99) • JBL LSR2325 (\$398/pair)





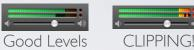




# AUDIO EDITING IN PROTOOLS

• Check input levels and record





- Separate and Trim the regions
  - Separate: **%**-E
  - Trim: Lower right/left corner of a region
- Fade in/out
  - Open automation window
  - Click nodes on the black line



# SIGNAL PROCESSING IN PROTOOLS

- Equilization (EQ)
  - -Adjust the tone of the recording
  - −EQ III
- Reverb
  - -Add room ambience
  - D-Verb
- Dynamic Controls (Limiter/Compressor)
  - Reduce the volume of the loudest levels to increase the overall volume
  - -Dynamics III

# PUBLISHING

- Exporting/Bouncing
  - The final process to export a multi-track audio file with edits/ processing to a single stereo file ready to be burned to CD.
  - AIFF or WAV, Stereo Interleaved, 16 bit, 44100 hz
  - -MP3 or AAC compressed file formats

## • This allows you to:

- -Import into other software
- -Add to iTunes library
- –Burn to CD
- Email to a friend or post to the internet
  - Convert to MP3 first!
  - <u>www.podOmatic.com</u> free podcasting

# **COPYRIGHT CONCERNS**

- <u>Teacher's Guide to Music, Media, and Copyright Law</u> by Dr. James Frankel
- How can I use audio recordings legally?\*\*
- Use a PUBLIC DOMAIN work
- Contact the publisher
- Harry Fox for mechanical or digital licensing (<u>www.harryfox.com</u>)
- Fair Use education, less than 10%, not avoiding purchase

\*\*I am not a lawyer.

13